

GCSE PHYSICS

Foundation Tier

Paper 2F

Specimen 2018

Time allowed: 1 hour 45 minutes

Materials

For this paper you must have:

- a ruler
- a calculator
- a protractor
- the Physics Equation sheet (enclosed).

Instructions

- Answer all questions in the spaces provided.
- Do all rough work in this book. Cross through any work you do not want to be marked.

Information

- There are 100 marks available on this paper.
- The marks for questions are shown in brackets.
- You are expected to use a calculator where appropriate.
- You are reminded of the need for good English and clear presentation in your answers.
- When answering questions 03.1, 10.6, 13.2 and 14 you need to make sure that your answer:
 - is clear, logical, sensibly structured
 - fully meets the requirements of the question
 - shows that each separate point or step supports the overall answer.

Advice

• In all calculations, show clearly how you work out your answer.

Please write cle	early, i	in bl	ock	cap	oitals	5.												
Centre number	•					Са	andio	date	e nu	umt	ber							
Surname																		
Forename(s)																		
Candidate sign	ature											 	 	 	 		 	_)

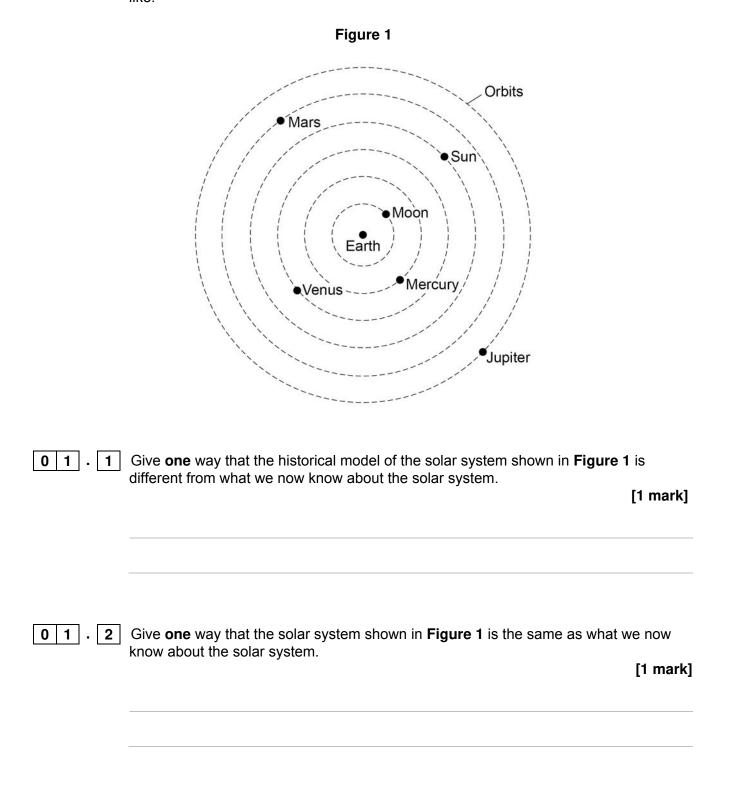
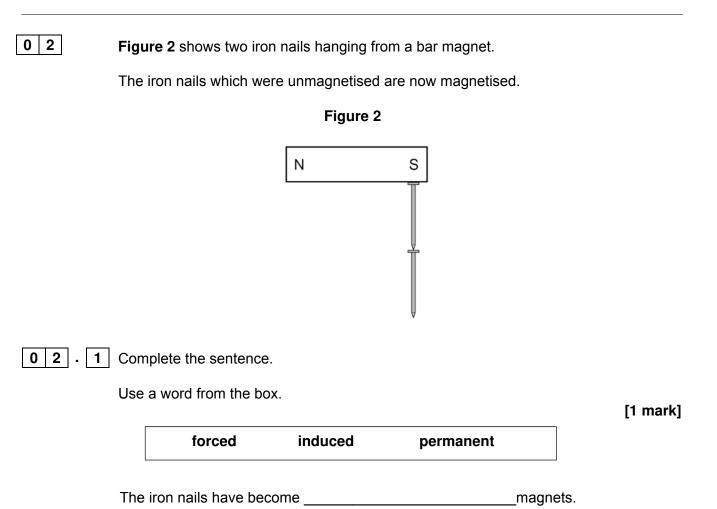


Figure 1 shows what scientists over 1000 years ago thought the solar system was like.

0 1

01.3	The first artificial satellite to orbit the Earth was launched into space in 1957.	
	Describe the orbit of an artificial satellite.	[1 mark]
01.4	What provides the force needed to keep a satellite in its orbit?	
	Tick one box.	[1 mark]
	friction gravity tension	
0 1 . 5	All stars go through a lifecycle.	
	The star Mira will go through a supernova stage in its lifecycle but the Sun will	not.
	How is the star Mira different to the Sun?	[1 mark]

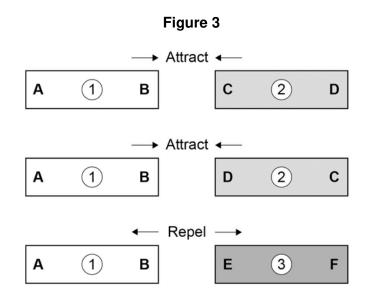
Turn over for the next question



02.2

Each of the three metal bars in **Figure 3** is either a bar magnet or a piece of unmagnetised iron.

The forces that act between the bars when different ends are placed close together are shown by the arrows.



Which one of the metal bars is a piece of unmagnetised iron?

Tick one box.	[2 marks]
Bar 1	
Bar 2	
Bar 3	
Give the reason for your answer.	

A student investigated the strength of different fridge magnets by putting small sheets of paper between each magnet and the fridge door.
 The student measured the maximum number of sheets of paper that each magnet was able to hold in place.
 0 2 . 3 Why was it important that each small sheet of paper had the same thickness?

 1 mark 1 mark 0 2 . 4 Before starting the investigation the student wrote the following hypothesis:
 'The bigger the area of a fridge magnet the stronger the magnet will be.'

The student's results are given in **Table 1**.

Fridge magnet	Area of magnet in mm ²	Number of sheets of paper held
Α	40	20
В	110	16
С	250	6
D	340	8
E	1350	4

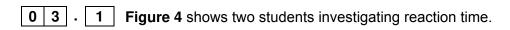
Table 1	
---------	--

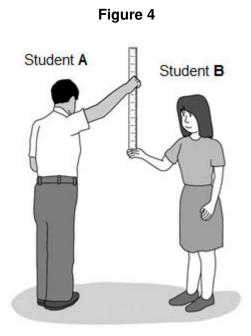
Give **one** reason why the results from the investigation **do not** support the student's hypothesis.

[1 mark]

Turn over for the next question

SPECIMEN MATERIAL





Student **A** lets the ruler go.

Student **B** closes her hand the moment she sees the ruler fall.

This investigation can be used to find out if listening to music changes the reaction times of a student.

Explain how.

[4 marks]

A second group of students used a stop clock and computer simulation test to measure their reaction times.

Table 2 shows their results.

Table 2

Ctudent	Reaction time in seconds							
Student	Test 1	Test 2	Test 3					
X	0.44	0.40	0.34					
Y	0.28	0.24	0.22					
Z	0.36	0.33	0.47					

0 3 . 2 Give one conclusion that can be made from the results for student X and student Y. [1 mark]

0 3 • **3** Test **3** for student **Z** gave an anomalous result.

Suggest two possible reasons why this anomalous result occurred.

[2 marks]



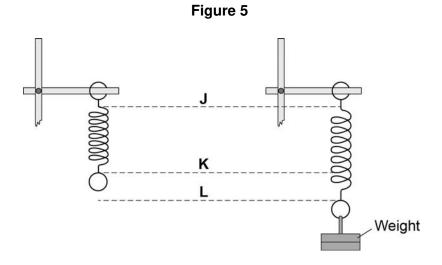
SPECIMEN MATERIAL

1

2

0 4 A student suspended a spring from a laboratory stand and then hung a weight from the spring.

Figure 5 shows the spring before and after the weight is added.





0 4 . 1 Which distance gives the extension of the spring?

Tick one box.

from J to K	
from K to L	
from J to L	

[1 mark]

The student used the spring, a set of weights and a ruler to investigate how the extension of the spring depended on the weight hanging from the spring.

Figure 6 shows that the ruler is in a tilted position and not upright as it should be.

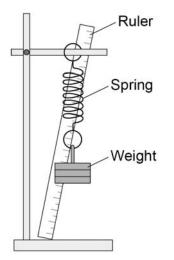


Figure 6

11

0 4 . **2** How would leaving the ruler tilted affect the weight and extension data to be recorded by the student?

Use answers from the box to complete each sentence.

Each answer may be used once, more than once or not at all.

[2 marks]

greater than the same as smaller than

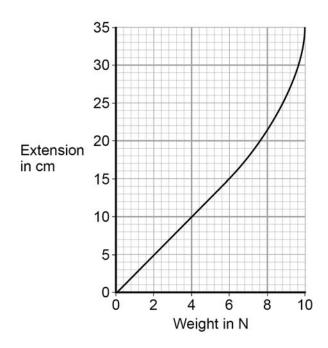
The weight recorded by the student would be	the
actual weight.	

The extension recorded by the student would be ______ the actual extension of the spring.

The student moves the ruler so that it is upright and not tilted.

The student then completed the investigation and plotted the data taken in a graph.

The student's graph is shown in **Figure 7**.





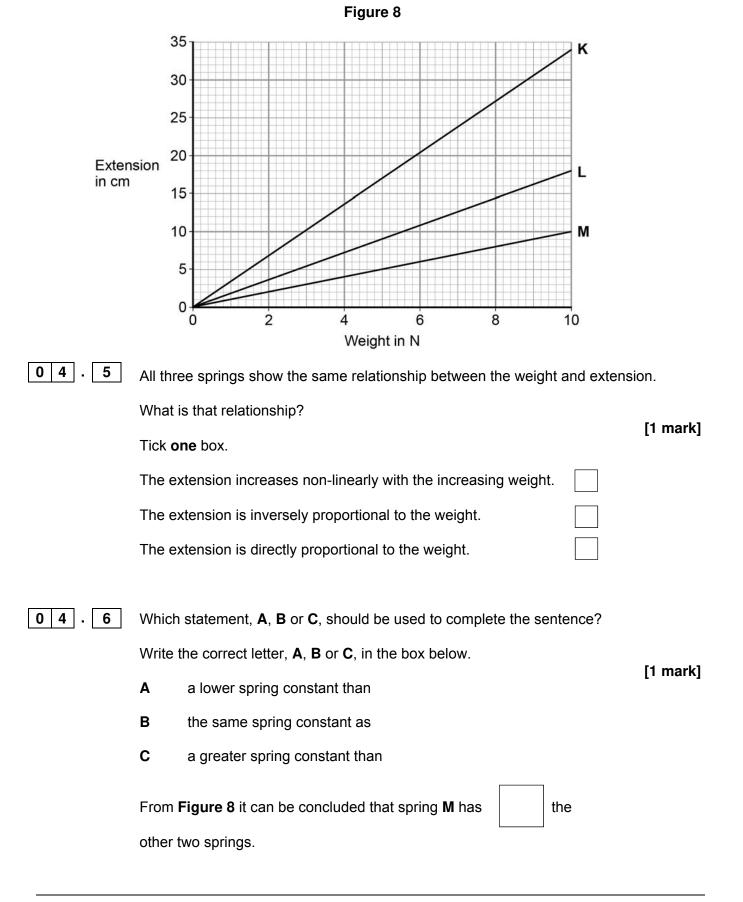
0 4 . 3 Use **Figure 7** to determine the additional force needed to increase the extension of the spring from 5cm to 15cm.

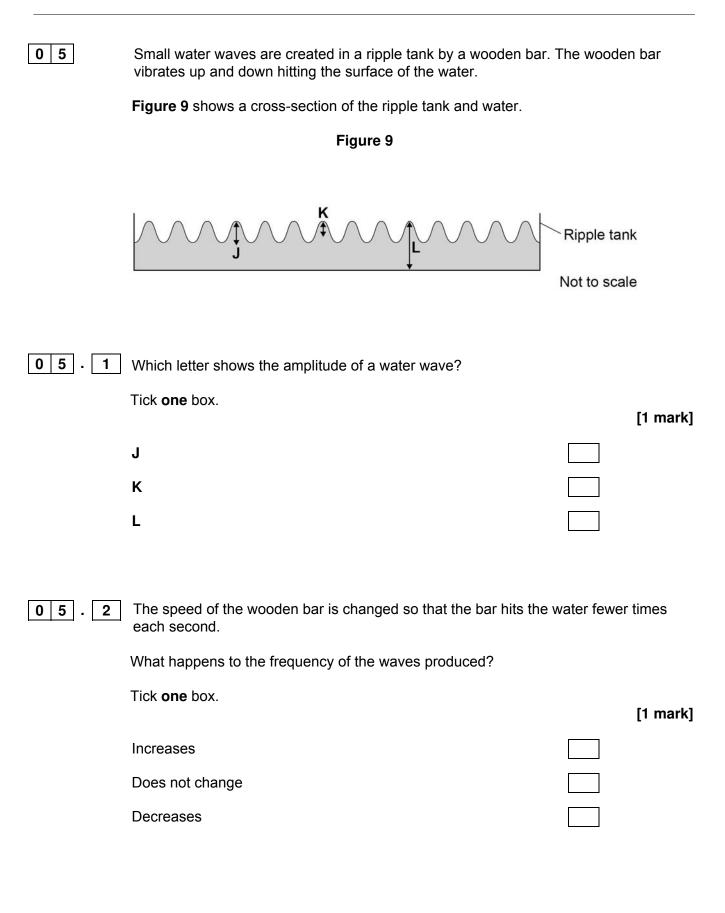
[1 mark]

Additional force = _____ N

0 4 · 4 What can you conclude from **Figure 7** about the limit of proportionality of the spring? [1 mark] The student repeated the investigation with three more springs, **K**, **L** and **M**.

The results for these springs are given in **Figure 8**.





0 5 . 3	Describe how the wavelength of the water waves in a ripple tank can be measured accurately. [2 marks]
0 5 . 4	The speed of a wave is calculated using the following equation.
	wave speed = frequency × wavelength
	The water waves in a ripple tank have a wavelength of 1.2 cm and a frequency of 18.5 Hz.
	How does the speed of these water waves compare to the typical speed of a person walking?
	[4 marks]

Turn over for the next question

06		Figure 10 shows an incomplete electromagnetic spectrum.						
				Figure 1	0			
	Α	microwaves	В	С	ultraviolet	D	gamma	
06	. 1	What name is g Tick one box.	iven to the gro	oup of wave	es at the position la	belled A in	Figure 10? [1 mark]	
		infrared						
		radio						
		visible light						
		X-ray						
06	. 2 Electr	Electromagnetic Draw one line fr romagnetic wave	om each type		nagnetic wave to its	s use. se	[3 marks]	
					For fibre optic o	communica	ations	
	G	Gamma rays						
					For communicati	ing with a s	satellite	
	ſ	Microwaves			L			
					To see secu	ırity markir	igs	
		Ultraviolet						
					To sterilise surg	gical instru	ments	

0 6 . 3 Complete the sentence.

Use an answer from the box.

[1 mark]

black body ionising nuclear

X-rays can be dangerous to people because X-rays

are _____ radiation.

Turn over for the next question

17

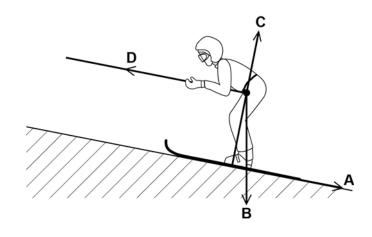
0 7

Figure 11 shows a skier using a drag lift.

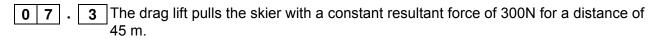
The drag lift pulls the skier from the bottom to the top of a ski slope.

The arrows, A, B, C and D represent the forces acting on the skier and her skis.





07.1	Which arrow represents the force pulling the skier up the slope? Tick one box.	[1 mark]
	A B C D	
0 7 . 2	Which arrow represents the normal contact force? Tick one box.	[1 mark]
	A B C D	



Use the following equation to calculate the work done to pull the skier up the slope.

work done = force × distance

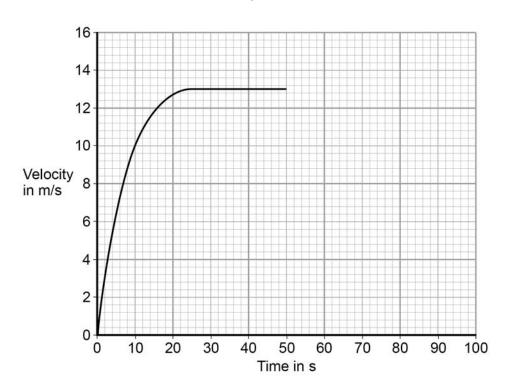
[2 marks]

Work done = _____ J

Question 7 continues on the next page

At the top of the slope the skier leaves the drag lift and skis back to the bottom of the slope.

Figure 13 shows how the velocity of the skier changes with time as the skier moves down the slope.



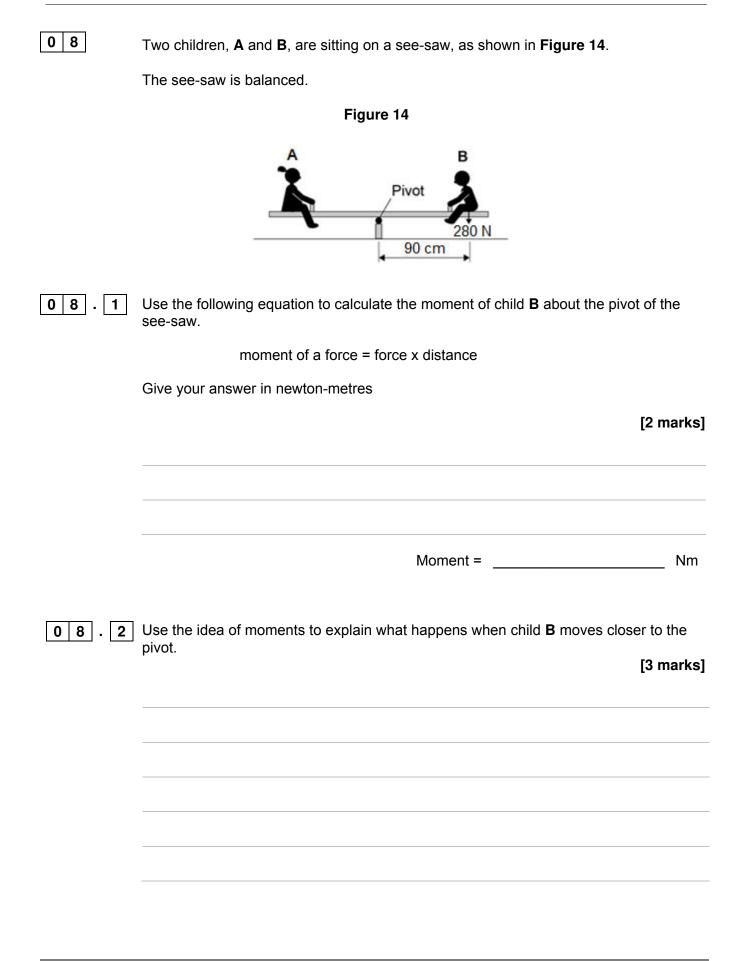


0 7 . 4 After 50 seconds the skier starts to slow down.

The skier decelerates at a constant rate coming to a stop in 15 seconds.

Draw a line on **Figure 13** to show the change in velocity of the skier as she slows down and comes to a stop.

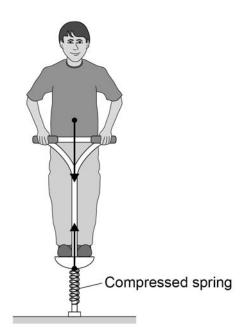
[2 marks]



0 9 Figure 15 shows the forces acting on a child who is balancing on a pogo stick.

The child and pogo stick are not moving.

Figure 15



0 9 . **1** The downward force of the child on the spring is equal to the upward force of the spring on the child.

This is an example of which one of Newton's Laws of motion?

Tick **one** box.

First Law

Second Law

Third Law

0 9 . 2 Complete the sentence.

Use an answer from the box.

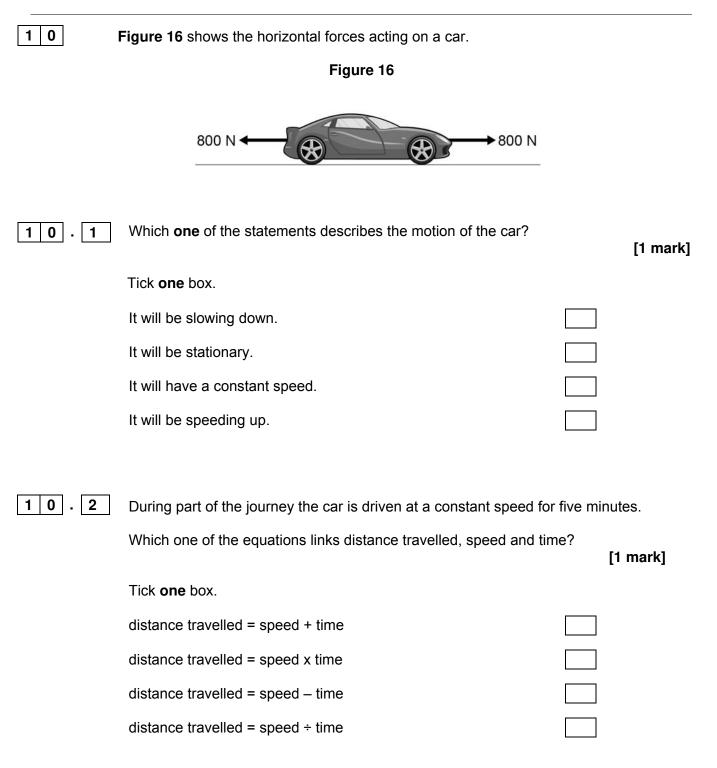
[1 mark]

[1 mark]

elastic potential	gravitational potential	kinetic	

The compressed spring stores ______ energy.

09.3	The child has a weight of 343 N. Gravitational field strength = 9.8 N/kg Write down the equation which links gravitational field strength, mass and weight. [1 mark]
09.4	Calculate the mass of the child. [3 marks]
	Mass = kg
	The weight of the child causes the spring to compress elastically from a length of 30cm to a new length of 23cm.
09.5	Write down the equation which links compression, force and spring constant. [1 mark]
09.6	Calculate the spring constant of the spring. Give your answer in newtons per metre. [4 marks]
	Spring constant = N/m



	During a different part of the journey the car accelerates from 9m/s	to 18m/s in 6 s.
10.3	Use the following equation to calculate the acceleration of the car.	
	acceleration = $\frac{\text{change in velocity}}{\text{time taken}}$	
	time taken	[2 marks]
	acceleration =	m/s²
10.4	Which equation links acceleration, mass and resultant force?	[d. m. c.uk]
	Tick one box.	[1 mark]
	resultant force = mass + acceleration	
	resultant force = mass × acceleration	
	resultant force = mass - acceleration	
	resultant force = mass ÷ acceleration	
	The many of the series (100 km. The many of the driver is 00 km	
1 0 . 5	The mass of the car is 1120 kg. The mass of the driver is 80 kg.	
	Calculate the resultant force acting on the car and driver while acce	-
		[2 marks]
	Resultant force =	N
10.6	Calculate the distance travelled while the car is accelerating.	
	Use the correct equation from the Physics Equation Sheet.	
		[3 marks]
	Distance = _	m

1 0 . 7

A car driver sees a fallen tree lying across the road ahead and makes an emergency stop.

The braking distance of the car depends on the speed of the car.

For the same braking force, explain what happens to the braking distance if the speed doubles.

You should refer to kinetic energy in your answer.

[4 marks]

1 1	In 1929, the astronomer Edwin Hubble observed that the light from galaxies away from the Earth had longer wavelengths than expected.	moving
11.1	What name is given to this effect?	[1 mark]

1 1 . 2 From his observations, Hubble was able to calculate the speed of a galaxy and the distance of the galaxy from the Earth.

Figure 17 shows the results of Hubble's calculations.

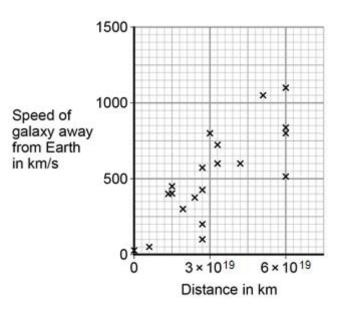


Figure 17

What relationship between the speed of a galaxy and the distance is suggested by Hubble's results?

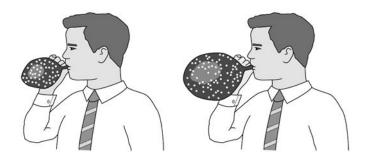
[1 mark]

The observations made by Hubble support the idea that the Universe is expanding. This means that galaxies are continually moving away from each other and from the Earth.

Figure 18 shows a student using a balloon to model the idea of an expanding Universe.

Some dots, which represent galaxies, were marked on the balloon. The balloon was then inflated.

Figure 18



1 1 . 3 Give **one** strength and **one** weakness of this model in representing the idea of an expanding Universe.

[2 marks]

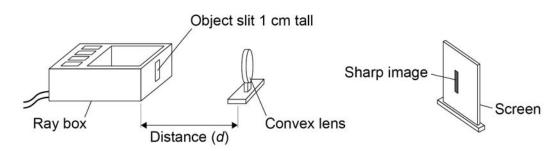
Strength Weakness

	In the 19	50s there were two main theories to explain how the Universe	e began.
Theo		The Universe has always existed, it is continually expanding. are formed as older galaxies die out.	New galaxies
Theo		The Universe began from a very small region that was extrem dense. The Universe has been expanding ever since.	ely hot and
1 1 . 4	In what v Theory 2	vay do the observations made by Hubble support both Theory ?	7 1 and [1 mark]
1 1 . 5		entists now believe that Theory 2 is correct. what is likely to have caused scientists to start thinking Theor	y 1 is wrong. [1 mark]

1 2 A student investigated how the magnification produced by a convex lens varies with the distance (*d*) between the object and the lens.

The student used the apparatus shown in Figure 19.

Figure 19



12.1

The student measured the magnification produced by the lens by measuring the image height in centimetres.

Explain why the image height in centimetres was the same as the magnification.

[2 marks]

The data recorded by the student is given in **Table 4**.

Distance between the object and the lens in cm	Magnification
25	4.0
30	2.0
40	1.0
50	0.7
60	0.5

Table 4

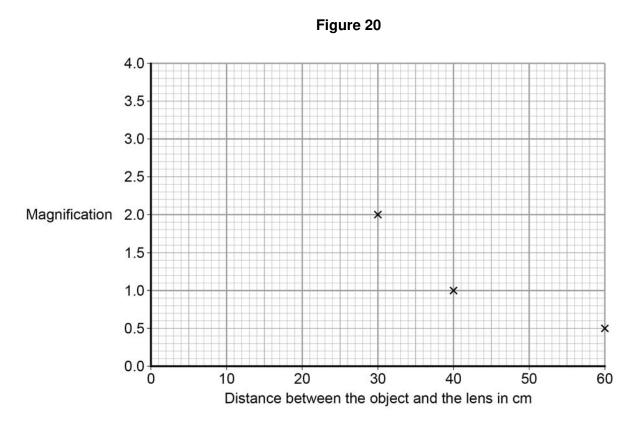
12.2

It would be difficult to obtain accurate magnification values for distances greater than 60 cm.

Suggest **one** change that could be made so that accurate magnification values could be obtained for distances greater than 60 cm.

[1 mark]

Question 12 continues on the next page



The graph in **Figure 20** is incomplete.

1 2 . 3 Complete the graph in **Figure 20** by plotting the missing data and then drawing a line of best fit.

[2 marks]

1 2 . 4 How many times bigger is the image when the object is 35 cm from the lens compared to when the object is 55 cm from the lens?

[2 marks]

1 2 . 5 During the investigation the student also measured the distance between the lens and the image.

Table 5 gives both of the distances measured and the magnification.

Table 5

Distance between the lens and the image in cm	Distance between the lens and the object in cm	Magnification
100	25	4.0
60	30	2.0
40	40	1.0
33	50	0.7
30	60	0.5

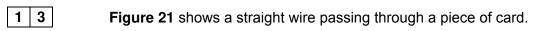
Consider the data in Table 5.

Give a second way that the student could have determined the magnification of the object.

Justify your answer with a calculation.

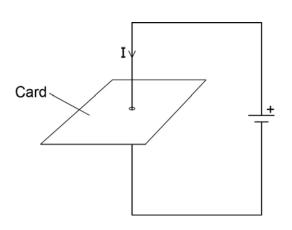
[2 marks]

Turn over for the next question



A current (I) is passing down through the wire.

Figure 21



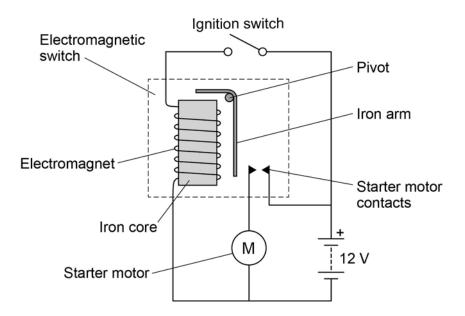
1 3 . 1 Describe how you could show that a magnetic field has been produced around the wire.

[2 marks]



The circuit includes an electromagnetic switch.





Explain how the ignition circuit works.

[4 marks]



SPECIMEN MATERIAL



The data given in Table 6 was obtained from an investigation into the refraction of light at an air to glass boundary.

l able 6

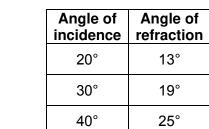
Angle of incidence	Angle of refraction
20°	13°
30°	19°
40°	25°
50°	30°

Describe an investigation a student could complete in order to obtain similar data to that given in Table 6.

Your answer should consider any cause of inaccuracy in the data.

A labelled diagram may be drawn as part of your answer.

[6 marks]



END OF QUESTIONS

Copyright information

Permission to reproduce all copyright material has been applied for. In some cases, efforts to contact copyright-holders may have been unsuccessful and AQA will be happy to rectify any omissions of acknowledgements in future papers if notified. If you have any queries please contact the Copyright Team, AQA, Stag Hill House, Guildford, GU2 7XJ.

Copyright $\ensuremath{\mathbb{C}}$ 2016 AQA and its licensors. All rights reserved.